# **H&F Central PCN Profile**



**Section 1:** Demographics

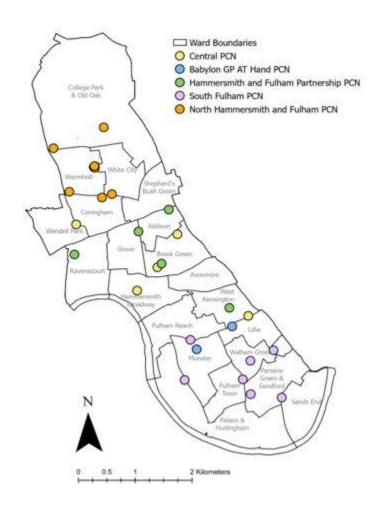
Section 2: Long-term Health Conditions

**Section 3:** Health Protection



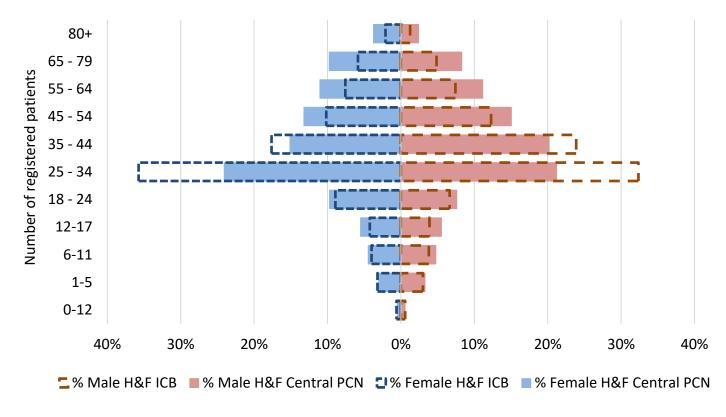
### There are 5 GP Practices in H&F Central PCN

#### **Section 1: Demographics**



#### H&F Central PCN and H&F ICB age and gender profile





- Total of 33,660 patients registered at Central PCN (October, 2023).
- The modal age range is 25-34 years.
- There is almost an equal split between male (50.1%) and female (49.9%) patients registered.
- Central PCN has a larger older population above 45 years compared to the overall H&F ICB population.

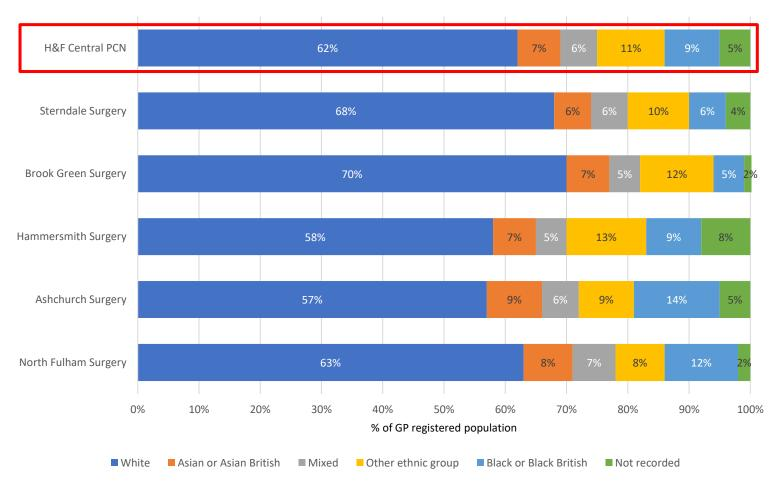


## **Ethnicity Profile**

#### **Section 1: Demographics**

- 62% of the registered patients at Babylon GP at Hand PCN are "White".
- 33% are from ethnic minority group.
- There is a higher proportion of White (+6.8%), Mixed (+1.1%) and Black (+1%) ethnicities when compared to the overall H&F population.
- Ashchurch Surgery has the largest ethnic minority population (38%) compared to all other practices within H&F Central PCN.







**Section 1:** Demographics

Section 2: Long-term Health Conditions

**Section 3:** Health Protection

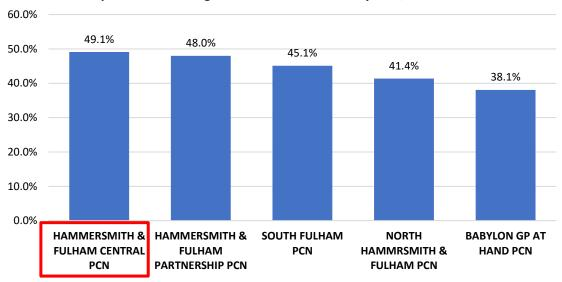


## % with Long Term Health Conditions

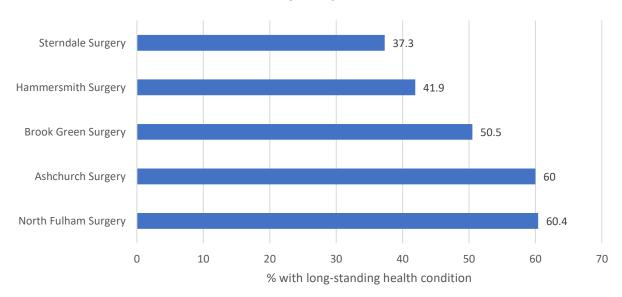
**Section 2: Long-term Health Conditions** 

- The percentage of patients with longstanding health conditions in H&F Central PCN is 49.1%. This is the highest percentage amongst all PCNs in the borough.
- Within H&F Central PCN, North Fulham Surgery (60.4%) has the highest percentage of patients with longstanding health conditions in 2022.

#### % of patients with long term health conditions by PCN, in H&F in 2022



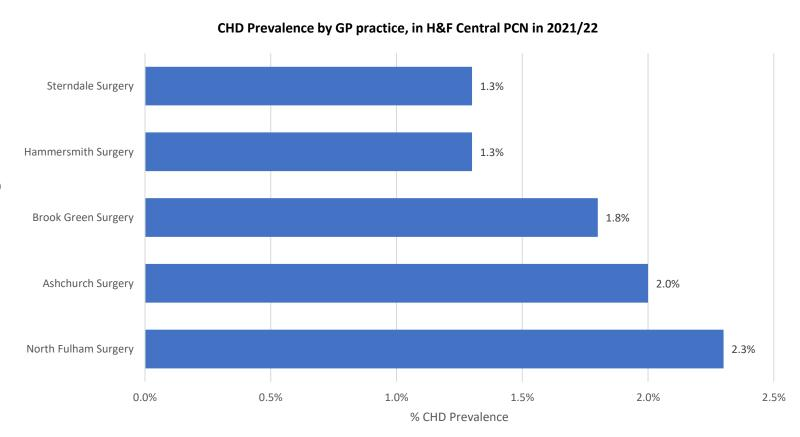
## % of patients with long term health conditions by GP practice, in H&F Central PCN in 2022



## **Coronary Heart Disease**

#### **Section 2: Long-term Health Conditions**

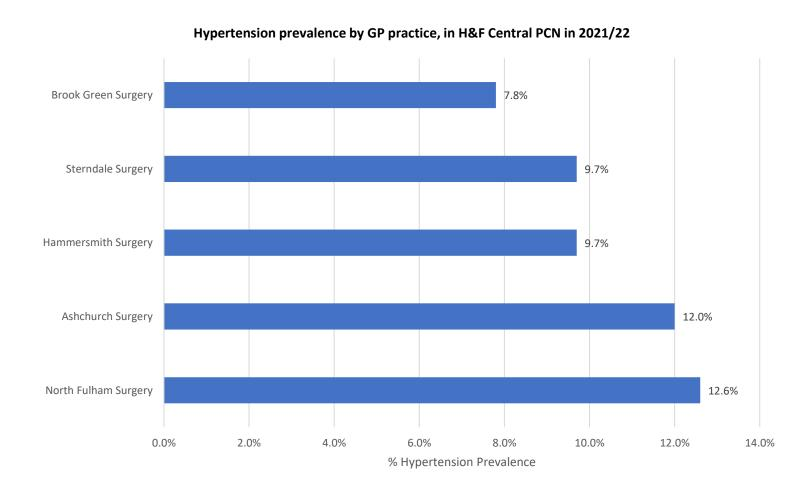
- There is no data available for the prevalence of CHD amongst patients by PCNs.
- Within H&F Central PCN, North
   Fulham Surgery has the highest CHD prevalence of 2.3%.



## **Hypertension**

#### **Section 2: Long-term Health Conditions**

- There is no data available for the prevalence of hypertension amongst patients by PCNs.
- Within H&F Central PCN, North
   Fulham Surgery has the highest
   Hypertension prevalence of 2.3%.



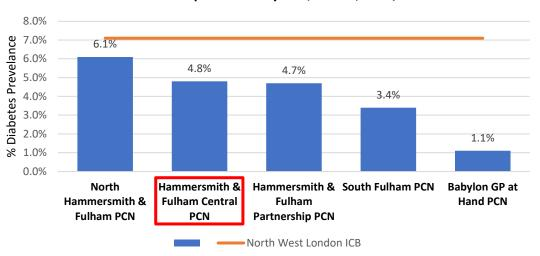
### **Diabetes**

#### **Section 2: Long-term Health Conditions**

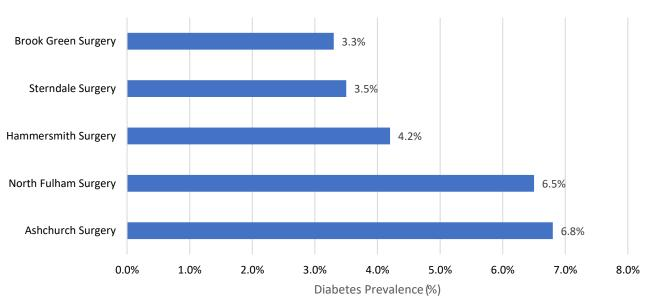
- The prevalence of diabetes amongst patients registered with H&F Central PCN is 4.8%. This is lower than the NWL ICB figure of 7.1%.
- Within H&F Central PCN, Ashchurch has the highest Diabetes prevalence of 6.8%.



#### Diabetes prevalence by PCN, in H&F, 2021/22



#### Diabetes prevalence by GP practice, in H&F Central PCN in 2021/22



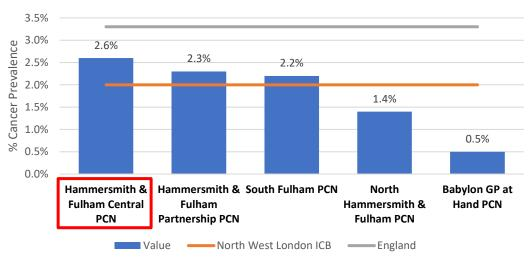


#### **Section 2: Long-term Health Conditions**

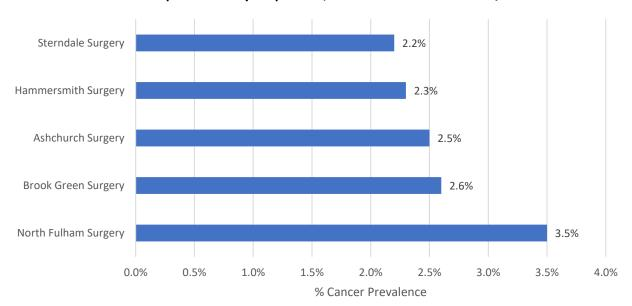
- The prevalence of cancer amongst patients registered with H&F Central PCN is 2.6%. This is higher than the NWL ICB figure (2%).
- Within H&F Central PCN, North Fulham Surgery has the highest Cancer prevalence of 3.5%.



#### Cancer prevalence by PCN, in H&F, 2021/22



#### Cancer prevalence by GP practice, in H&F Central PCN in 2021/22



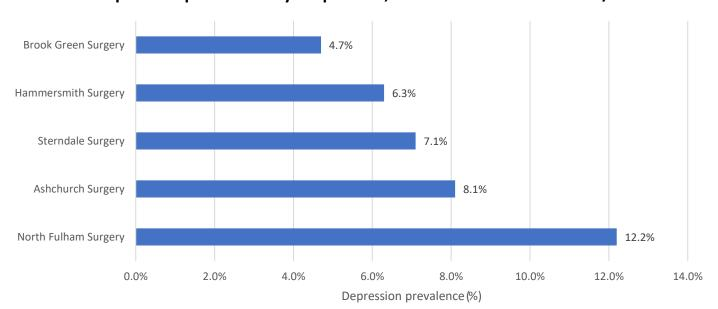


### **Mental Health**

### **Section 2: Long-term Health Conditions**

- There is no data available for prevalence of mental health by PCN.
- Within H&F Central PCN, North Fulham
   Surgery has the highest Depression prevalence of 12.2%.

#### Depression prevalence by GP practice, in H&F Central PCN in 2021/22





**Section 1:** Demographics

Section 2: Long-term Health Conditions

**Section 3:** Health Protection



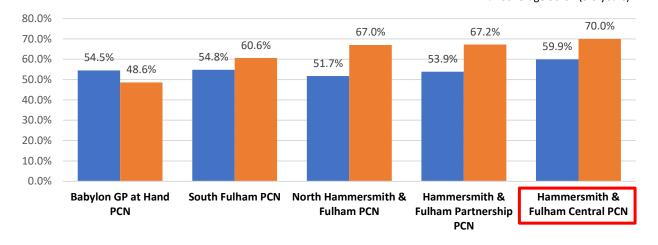
## **Cancer Screening: Cervical Cancer**

**Section 3: Health Protection** 

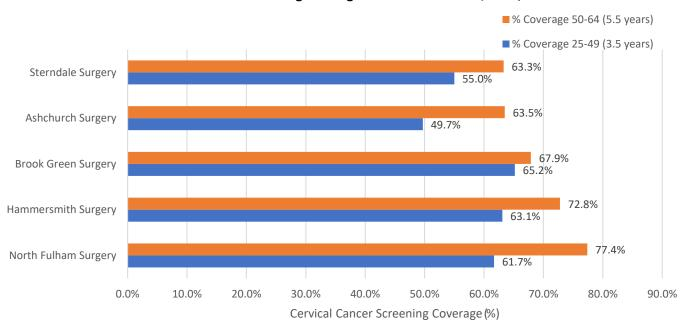
- The coverage for cervical cancer screening amongst patients aged 25-49 years is lower compared to those aged 50-64 years for all PCNs except for the Babylon GP at Hand PCN. H&F Central PCN has the highest coverage rates amongst all PCNs for people aged 25-49 years (59.9%) and people aged 50-64 years (70.0%).
- North Fulham Surgery has the highest coverage for the 50-64 age group (77.4%) within H&F Central PCN.
- Brook Green Surgery has the highest coverage amongst the 25-49 years age group (65.2%).

#### Cervical cancer screening coverage by PCN, in H&F, 2021/22

% Coverage 25-49 (3.5 years)% Coverage 50-64 (5.5 years)



#### Cervical cancer screening coverage in H&F Central PCN, 2021/22



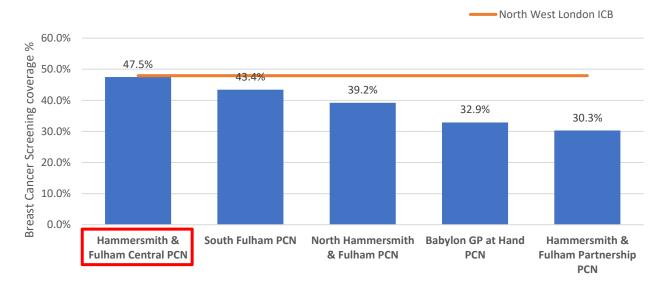


## **Cancer Screening: Breast Cancer**

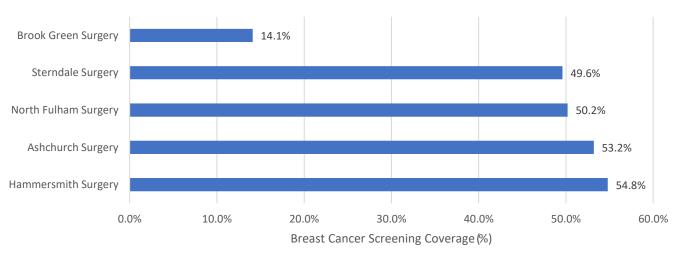
#### **Section 3: Health Protection**

- H&F Central PCN has the 1<sup>st</sup> highest breast cancer screening coverage amongst all PCNs (47.5%). This is slightly lower than the North West London ICB average of 47.9%.
- The highest coverage within H&F Central PCN has Hammersmith Surgery (54.8%) and the lowest Brook Green Surgery (14.1%).

#### Breast Cancer screening coverage by PCN, in H&F, 2021/22



#### Breast cancer screening coverage by GP Practice, H&F Central PCN, 2021/22



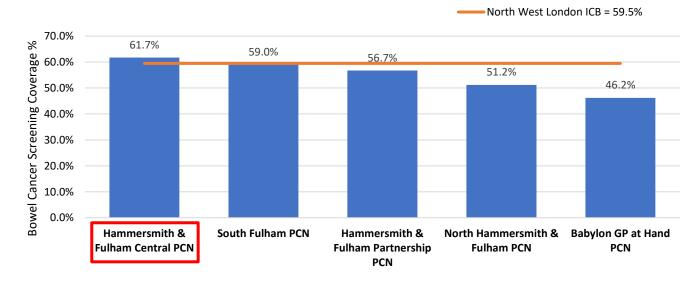


## Cancer Screening: Bowel Cancer (aged 60 to 74 years old)

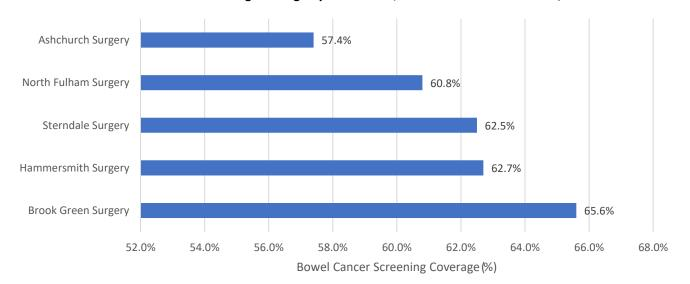
**Section 3: Health Protection** 

Bowel cancer screening coverage by PCN, in H&F, 2021/22

- H&F Central PCN has the 1<sup>st</sup> highest bowel cancer screening coverage amongst all PCNs (61.7%). This is higher than the North West ICB average of 59.5%.
- Brook Green Surgery has the highest coverage (65.6%) within H&F Central PCN.



#### Bowel cancer screening coverage by GP Practice, in H&F Central PCN in 2021/22





**Section 1:** Demographics

Section 2: Long-term Health Conditions

**Section 3:** Health Protection

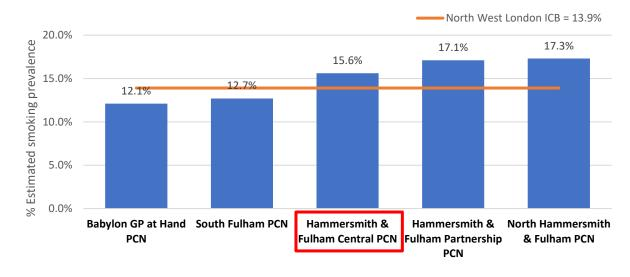


#### **Section 4: Wider Determinants**

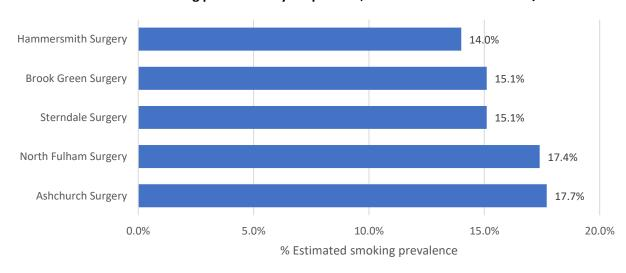
- The estimated smoking prevalence amongst patients registered with H&F Central PCN is 15.6%. This is higher than the NWL ICB figure of 13.9%.
- Within H&F Central PCN, Ashchurch Surgery has the highest estimated smoking prevalence of 17.7%.



#### Estimated smoking prevalence by PCN, in H&F, 2021/22



#### Estimated smoking prevalence by GP practice, in H&F Central PCN in 2021/22



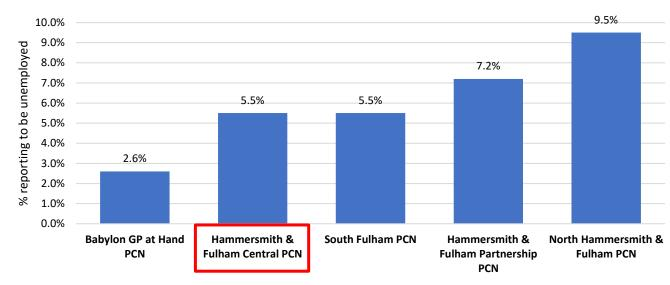
## **Employment Status**

#### **Section 4: Wider Determinants**

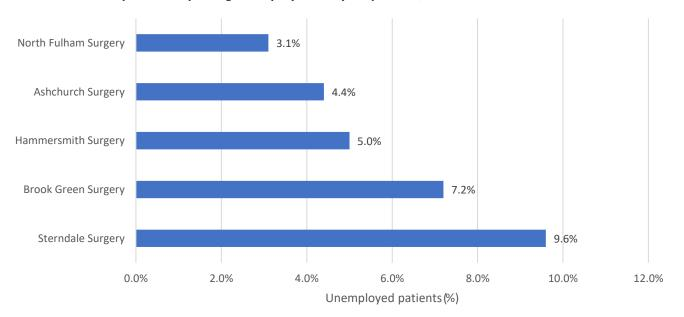
- The percentage of patients reporting unemployment in H&F Central PCN is **5.5%.**
- Within H&F Central PCN, Sterndale
   Surgery has the highest percentage of patients who reported being unemployed at 9.6%.



#### % of patients reporting to be unemployed by PCN, in H&F in 2022



% of patients reporting unemployment by GP practice, in H&F Central PCN in 2022





## **Deprivation**

#### **Section 4: Wider Determinants**

- IMD is a relative measure of deprivation. Decile 1 represents the most deprived 10% of neighbourhoods in England and decile 10 represents the least deprived 10% of neighbourhoods in England.
- H&F Central PCN has an average deprivation decile score of 4, which is the joint second most deprived PCN in the borough.

#### Deprivation by GP in the H&F Central PCN, 2019

