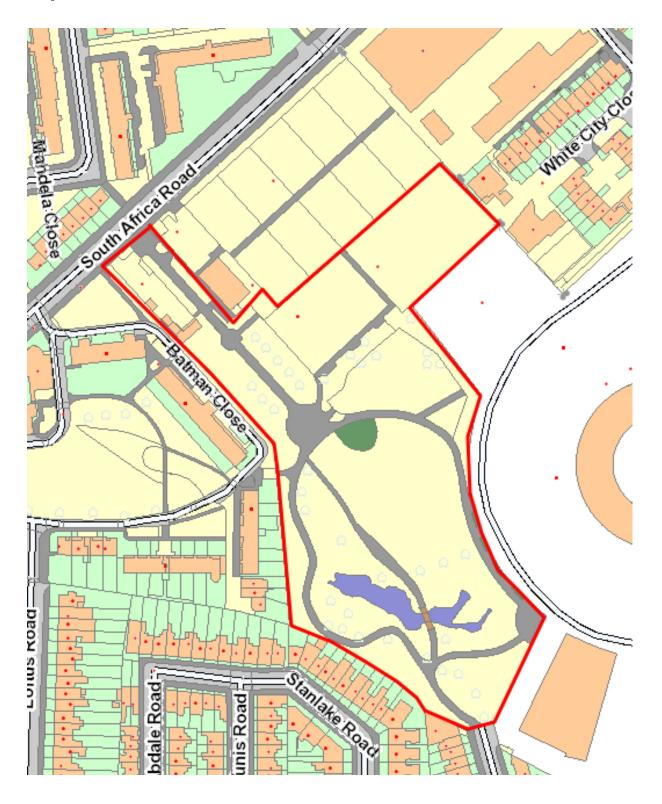
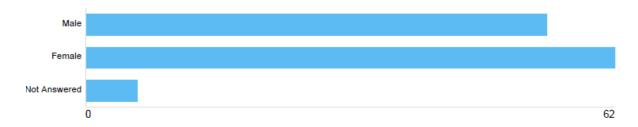


# Hammersmith Park - Park Improvements: Summary report



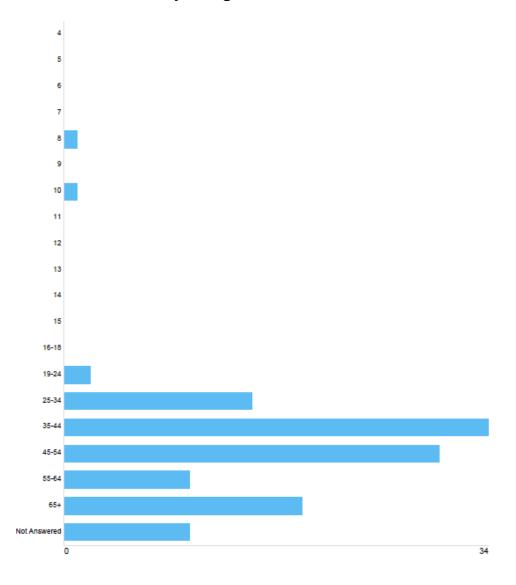


#### Question 1: What is your gender?



Option	Total	Percent
Male	54	44.26%
Female	62	50.82%
Not Answered	6	4.92%

#### Question 2: What is your age?



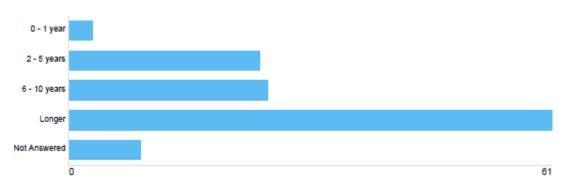


Option	Total	Percent
4	0	0%
5	0	0%
6	0	0%
7	0	0%
8	1	0.82%
9	0	0%
10	1	0.82%
11	0	0%
12	0	0%
13	0	0%
14	0	0%
15	0	0%
16-18	0	0%
19-24	2	1.64%
25-34	15	12.30%
35-44	34	27.87%
45-54	30	24.59%
55-64	10	8.20%
65+	19	15.57%
Not Answered	10	8.20%

# Question 3: What is your postcode or the road you live in (we don't need the number)?

There were 113 responses to this question.

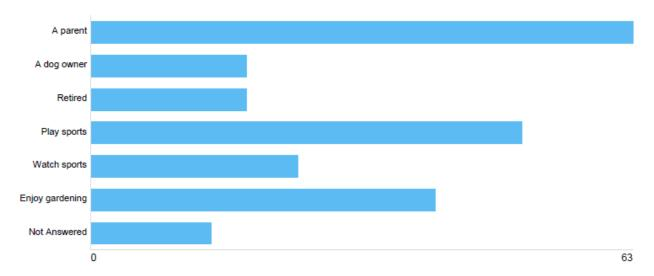
#### Question 4: How long have you lived in the area?



Option	Total	Percent
0 - 1 year	3	2.46%
2 - 5 years	24	19.67%
6 - 10 years	25	20.49%
Longer	61	50.00%
Not Answered	9	7.38%




#### Question 5: Which of these apply to you? I am .... (tick all that apply)



Option	Total	Percent
A parent	63	51.64%
A dog owner	18	14.75%
Retired	18	14.75%
Play sports	50	40.98%
Watch sports	24	19.67%
Enjoy gardening	40	32.79%
Not Answered	14	11.48%

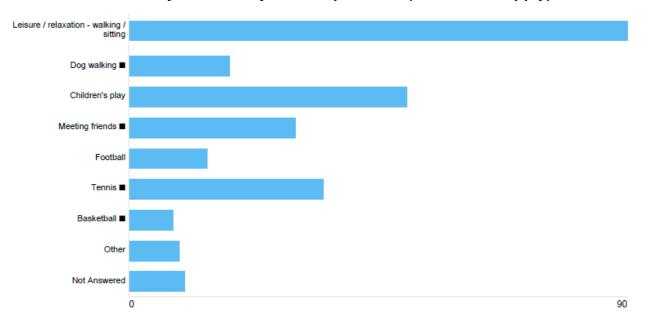
#### Question 6: Do you currently use the park?



Option	Total	Percent
Yes	112	91.80%
No	3	2.46%
Not Answered	7	5.74%



Question 7: What do you currently use the park for? (Tick all that apply)

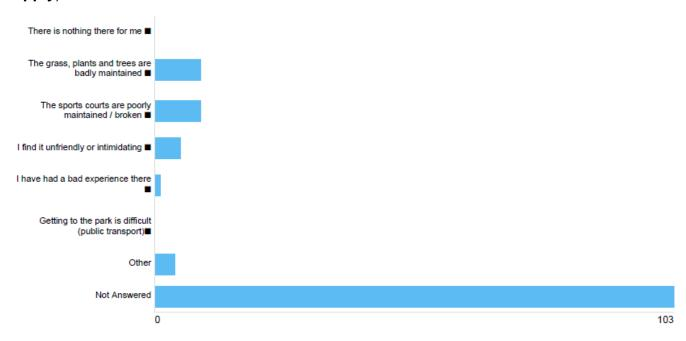


Option	Total	Percent
Leisure / relaxation - walking / sitting	90	73.77%
Dog walking ■	18	14.75%
Children's play	50	40.98%
Meeting friends ■	30	24.59%
Football	14	11.48%
Tennis ■	35	28.69%
Basketball ■	8	6.56%
Other	9	7.38%
Not Answered	10	8.20%

There were 18 responses to the 'Other' part of this question. These mostly comprised other forms of exercise such a running, cycling, walking and commuting.



# Question 8: If you live nearby but do not currently use Hammersmith Park (either at all or as much as you would like), please tell us why. (Tick all that apply)

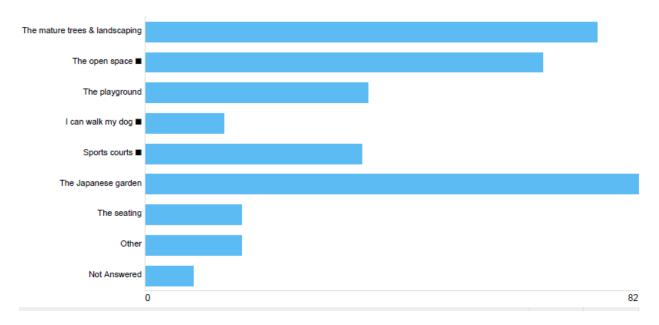


Option	Total	Percent
There is nothing there for me ■	0	0%
The grass, plants and trees are badly maintained ■	9	7.38%
The sports courts are poorly maintained / broken ■	9	7.38%
I find it unfriendly or intimidating ■	5	4.10%
I have had a bad experience there ■	1	0.82%
Getting to the park is difficult (public transport)■	0	0%
Other	4	3.28%
Not Answered	103	84.43%

There were 11 responses to the 'Other' part of this question. These responses related to antisocial behaviour, not being allowed to leave dogs off the lead, and poor maintenance of the park, footpaths, pond and playground.



Question 9: What do you like most about the park? (Tick all that apply)



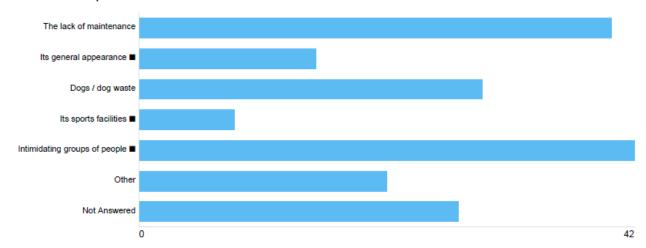
Option	Total	Percent
The mature trees & landscaping	75	61.48%
The open space ■	66	54.10%
The playground	37	30.33%
I can walk my dog ■	13	10.66%
Sports courts ■	36	29.51%
The Japanese garden	82	67.21%
The seating	16	13.11%
Other	16	13.11%
Not Answered	8	6.56%

There were 32 responses to the 'Other' part of this question. 21 of these responses referenced the pond. Other responses included the wildlife, tennis courts and the park keepers.



#### Question 10: What do you like least about the park? (Tick all that apply)

#### like least about the park



Option	Total	Percent
The lack of maintenance	40	32.79%
Its general appearance ■	15	12.30%
Dogs / dog waste	29	23.77%
Its sports facilities ■	8	6.56%
Intimidating groups of people ■	42	34.43%
Other	21	17.21%
Not Answered	27	22.13%

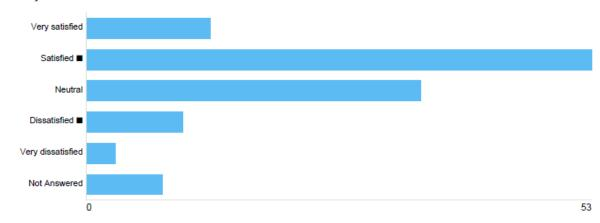
There were 41 responses to the 'Other' part of this question and were primarily regarding one of the below topics:

- Maintenance
- Litter
- Dog waste and lack of dog walking space
- Lack of seasonal planting
- Antisocial behaviour & vandalism
- Poor condition of the playground
- Algae in the pond
- Speeding cyclists



#### Question 11: How satisfied are you with Hammersmith Park?





Option	Total	Percent
Very satisfied	13	10.66%
Satisfied ■	53	43.44%
Neutral	35	28.69%
Dissatisfied ■	10	8.20%
Very dissatisfied	3	2.46%
Not Answered	8	6.56%

#### Question 12a: Do you think access to the park is adequate and safe?

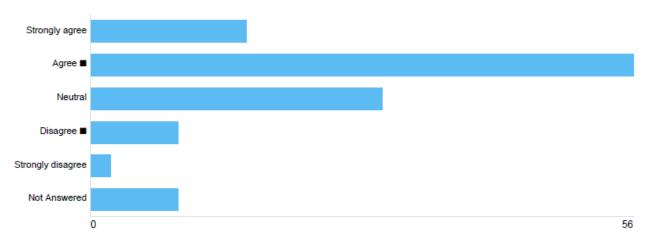
access into the park is adequate



Option	Total	Percent
Yes	95	77.87%
No	16	13.11%
Not Answered	11	9.02%



### Question 12b: Do you generally agree that you feel safe and secure in the park?



Option	Total	Percent
Strongly agree	16	13.11%
Agree ■	56	45.90%
Neutral	30	24.59%
Disagree ■	9	7.38%
Strongly disagree	2	1.64%
Not Answered	9	7.38%

### Question 12c: What other safety measures would you like to see to make your visit to the park feel safe and welcoming?

There were 64 responses to this question. The comments provided were generally related to the below topics:

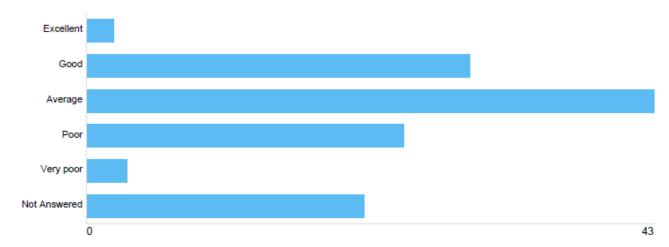
- More police patrols
- · Removal of people drinking alcohol
- Designated cycle route around park
- Better maintenance / control of litter
- Better control of dogs
- CCTV
- Better lighting in park
- Link sports courts to PlayFootball
- More tennis courts
- Longer opening hours
- More staff / staff presence
- Café / toilet facilities
- Information board
- Access to bowling green
- Drainage



# Question 13: In your opinion, please provide your priorities for improvement works to the park (1 as the most important and 6 as not important).

<ul> <li>Improvements and repairs to the pond</li> </ul>	19.7%
<ul> <li>Improvements to the playground</li> </ul>	19.7%
<ul> <li>Redesign of the disused bowling green</li> </ul>	17.1%
<ul> <li>Improvements to tennis courts</li> </ul>	15.3%
<ul> <li>Provision of an outdoor gym</li> </ul>	14.3%
<ul> <li>Improvements to footpaths and street furniture</li> </ul>	13.2%

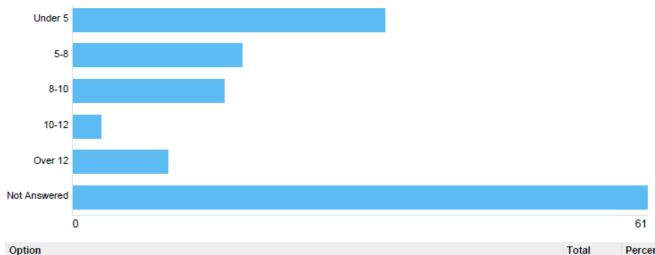
#### Question 14A: Please rate the current playground in Hammersmith Park.



Option	Total	Percent
Excellent	2	1.64%
Good	29	23.77%
Average	43	35.25%
Poor	24	19.67%
Very poor	3	2.46%
Not Answered	21	17.21%

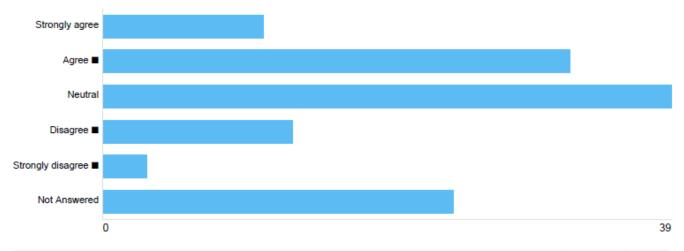


# Question 14b: Please indicate your / your child's age if you/your children use the playground.



Option	Total	Percent
Under 5	33	27.05%
5-8	18	14.75%
8-10	16	13.11%
10-12	3	2.46%
Over 12	10	8.20%
Not Answered	61	50.00%

### Question 14c: Do you agree that the play area should have more provisions for older children?



Option	Total	Percent
Strongly agree	11	9.02%
Agree ■	32	26.23%
Neutral	39	31.97%
Disagree ■	13	10.66%
Strongly disagree ■	3	2.46%
Not Answered	24	19.67%

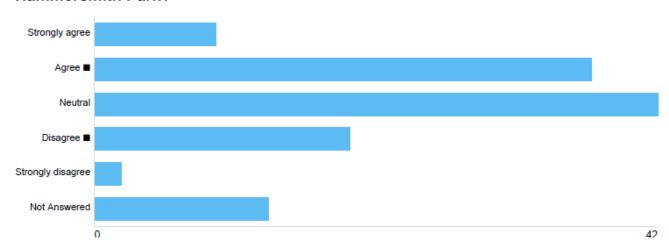


## Question 14d: We are planning on installing new equipment to improve the parks play area. Please give us your top three suggestions:

Top three suggestions were as follows:

- More swings including those for older children and are accessible to all children.
- Climbing units
- Trampoline

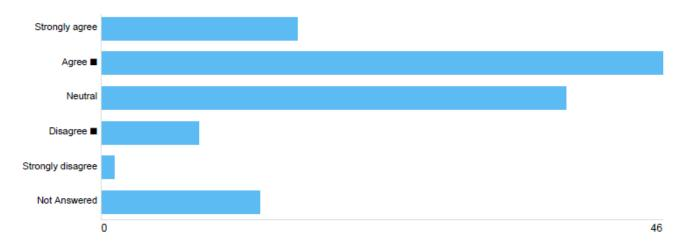
### Question 15a: Do you agree that there is adequate sport leisure provision at Hammersmith Park?



Option	Total	Percent
Strongly agree	9	7.38%
Agree ■	37	30.33%
Neutral	42	34.43%
Disagree ■	19	15.57%
Strongly disagree	2	1.64%
Not Answered	13	10.66%

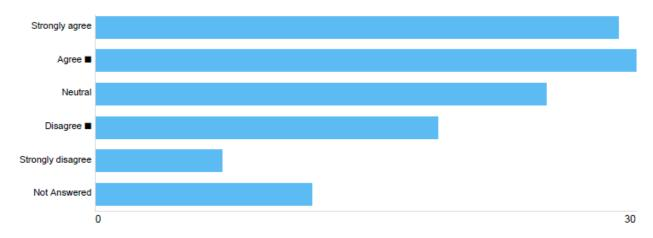


## Question 15b: Do you agree that the existing sports/leisure facilities are well used?



Option	Total	Percent
Strongly agree	16	13.11%
Agree ■	46	37.70%
Neutral	38	31.15%
Disagree ■	8	6.56%
Strongly disagree	1	0.82%
Not Answered	13	10.66%

### Question 15c Do you agree that the provision of an outdoor gym at Hammersmith Park would be beneficial?



Option	Total	Percent
Strongly agree	29	23.77%
Agree ■	30	24.59%
Neutral	25	20.49%
Disagree ■	19	15.57%
Strongly disagree	7	5.74%
Not Answered	12	9.84%

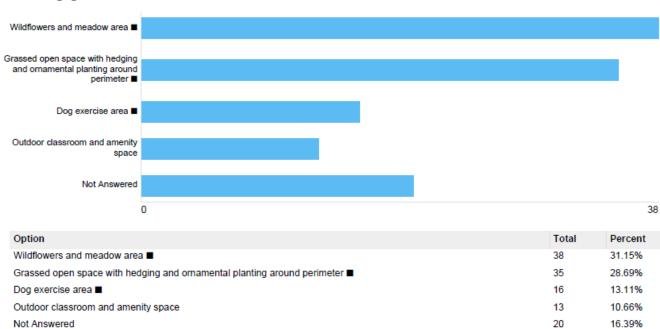


### Question 15d: Do you believe that there are any groups who are unable to use any of our sports/leisure facilities?

There were 42 responses to this part of the questions which primarily related to the following:

- · Lack of maintenance of sports facilities
- Better signage explaining how to book/use facilities
- Lighting on tennis courts to enable them to be used after dark
- Children with disabilities and a lack of accessible equipment in the playground
- More activities for older people such as bowls
- Dog walkers unable to use certain parts of the park
- Free to use facilities

### Question 16a: Please indicate your preference for the redesign of the historic bowling green?



Question 16b: Are there any other aspects you think need to be improved e.g. seating, landscaping, or other facilities? Or do you have any other comments about the park, please tell us below.

There were 81 responses to this part of the question and primarily related to the following:

- Dog exercise area
- Change name of the park



- Improvements required to the Japanese Garden and pond
- Open access to the TV Centre and White City
- Problem surrounding littler in the park
- Opening use of the bowling green
- Installation of additional bins and benches with arms and back rests
- Encourage learning and understanding of plants and wildlife
- More tennis courts and better maintenance
- Creative space e.g. bandstand
- Water 'splash pad' for children
- More police patrols, increased security and deter anti-social behaviour
- Improve planting / edible garden
- Water fountain